PYDZ400U Y Chainnel Professional Mixer

owner's manual

IMPORTANT SAFETY INSTRUCTIONS

- Read Instructions All the safety and operating instructions should be read before the appliance is operated.
- Retain Instructions The safety and operating instructions should be retained for future reference.
- 3. Heed Warnings All warnings on the appliance and in the operating instructions should be adhered to.
- 4. Follow instructions All operating and use instructions should be followed.
- 5. Water and Moisture The appliance should not be used near water -for example, near a bathtub, washbowl, kitchen sink, laundry tub, swimming pool, or a wet basement.
- 6. Ventilation The appliance should be situated so that its location or position does not interfere with its proper ventilation. For exemple, the appliance should not be situated on a bed, sofa, rug, or similar surface that may block the ventilation openings: or placed in a built-in installation, such as a bookcase or cabinet that may impede the flow of air through the ventilation openings.
- 7. Heat The appliance should be situated away from heat sources such as radiators, heat registers, stoves, or other appliances (including amplifiers) that produce heat.
- 8. Power Sources The appliance should be connected to a power supply only of the type described in the operating instructions or as marked on the appliance.
- 9. Grounding or Polarization Precaution should be taken to insure that the grounding or polarization means of an appliance is not defeated.
- 10. Power-Cord Protection Power supply cords should be routed so that they are not likely to be walked on or pinched by Items placed upon or against them, paying particular atlention to cords at plugs, convenience receptacles, and the point at which they exit from the appllance.
- 11. Cleaning The appliance should be cleaned only as recommended by the manufacturer.
- 12. Power Lines An outside antenna system should not be located in the vicinity of overhead power lines or other electric light or power circuits, or where it can fall into such power lines or circuits. When installing an outside antenna system, extreme care should be taken to keep from touching such power lines or circuits as contact with them might be fatel.
- 13. Nonuse Periods The power cord of the appliance should be unplugged from the outlet when the appliance is to be left unused for a long period of time.
- 14. Object and Liquid Entry Care should be taken so that objects do not fall and liquids are not spilled into the enclosure through openings.
- 15. Carts and Stands tithe appliance is used with a cart or stand, the cart or stand should be a type recommended by the manufacturer.

An appliance and cart combination should be moved with care. Quick stops, excessive force, and uneven surfaces cause the appliance and cart combination to overturn.

- 16. Mounting The appliance should be mounted only as recommended by the manufacturer.
- 17. Damage Requiring Service The appliance should be serviced by qualified service personnel when:
 - A. The power-supply cord or plug has been damaged.
 - B. Objects have fallen into, or liquid has been spilled into the appliance enclosure.
 - C. The appliance has been exposed to rain.
 - D. The appliance has been dropped, or the enclosure damaged.
 - E. The appliance does not appear to operate normally or exhibits a marked change in performance.
- 18. Servicing The user should not attempt to service the appliance beyond that described in the user's operating instructions. All other servicing should be referred to qualified personnel.
- 19. Overloading Do not overload wall outlets and extension cords as this can result in a risk of fire or electric shock.
- 20. Replacement Parts When replacement parts are required, be sure the service technician has used replacement parts specified by the manufacturer or have the same characteristics as the original part. Unauthorized substitutions may result in fire, electric shock or other hazards.
- 21. Safety Check Upon completion of any service or repairs to this appliance, ask the service technician to perform safety checks to determine that the appliance is in proper operating condition.







This symbol is intended to elect you to the - 8 presence of un translated dergonase voltage within the products endocure that might be of earth-dent magnitude to constitute a risk of electric shock. Do not open the products case.



This symbol is intended to inform you that important pareting and maintenance traductions are included in the



CAUTION: To reduce the risk of electric shock, do not remove cover or back. No user-serviceable parts inside. Refer servicing

Your PYLE PRO Series Performance Mixer

is a sophisticated control center, perfect for mixing sound from multiple playback sources such as microphones tuners, CD players, turntables or the audio outputs from a VCR.

This mixer is ruggedly constructed for home or professional use.

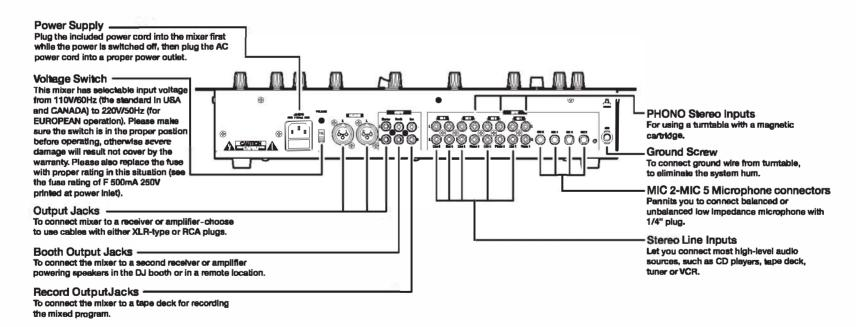
Wide range volume controls, permit you to adjust sound levels accurately to achieve just the right mix for playing through your speakers system or for recording.

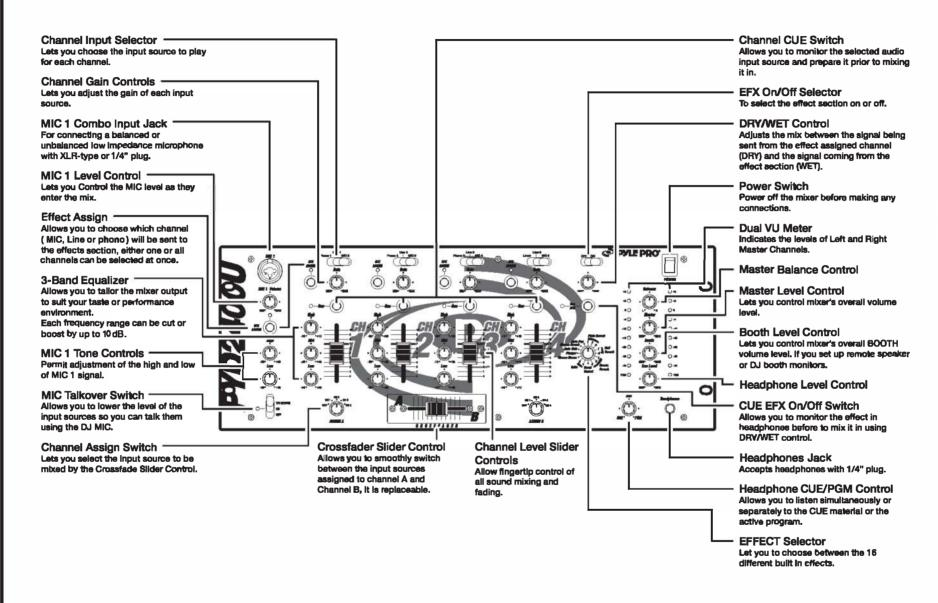
Please read this manual thoroughly before you attempt to set up and use the mixer.

It contains a range of suggestions and instructions to insure safe usage.

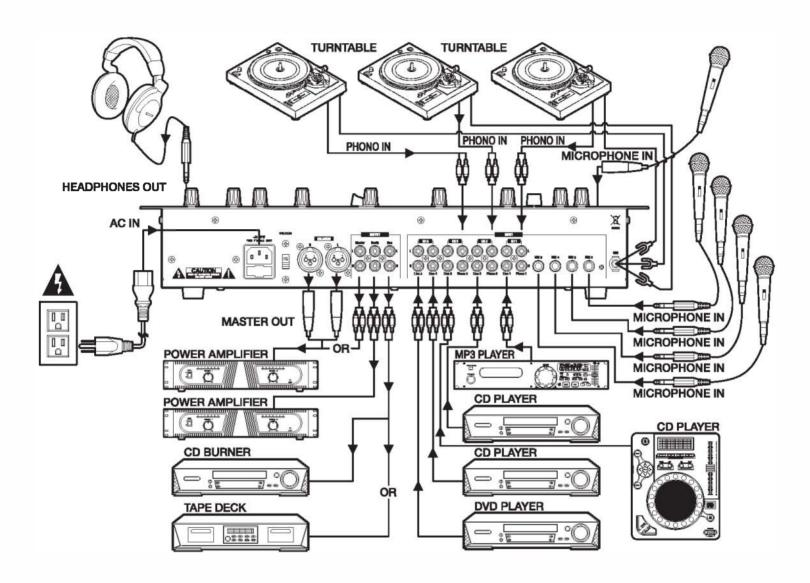
Set up and used properly, you can expect years of trouble-free service from this product.

Input/Output Features





Connection Diagram:



This mixer permits connection of up to thirteen (13) audio input sources, including five microphones. Such a system might include, for examples:

Five Microphones
Three Turntables
Tive CD players
Tive Microphones
Three Turntables
Two CD Players

Three Cassette Decks

Effects:

This mixer features 10-effect DSP module with 16 presets that including multiple kinds of reverb, flanger, chorus/room, rotary speaker, and vocal cancel (allowing you to remove the lead vocals from the song).

PLATE REVERB

Allows you to simulate a highly reflective reverb room sound, it is an artificial reverb that uses a plate of metal.

HALL REVERB

Allows you to simulate a longer reverb in a concert hall.

ROOM REVERB

Allows you to simulate a short reverb in a medium studio room.

VOCAL CANCEL

Allows to remove lead vocals from many stereo recordings.

ECHO

Allows you to simulate a 125ms delay effect for vocals and guitars (DELAY 1) and/or a 190ms delay effect for percussive arpeggios (DELAY 2).

CHORUS STEREO

Allows you to simulate layers of true stereo chorus.

FLANGER

Allows you to simulate a tunnel or jet plane type of sound that similar to the CHROUS effect except it modulates the delayed signal over s shorter period.

AUTO WAH

Allows to add automatically opens and close a "wah-wah" effect similar to a guitar "wah" pedal.

CHORUS REVERB

Allows you to simulate layers of true stereo chorus with room reverb.

AUTO PAN

Allows to simulate automatically pan the sound from the left speaker to the right speaker at a pre-determined tempo.

Limited Warranty

All PYLE PRO products are carefully constructed and tested before shipment. Units purchased in the USA are warranted to be free of defects in material and workmanship for one (1) year from the date of purchase. This warranty is limited to the original retail purchaser of the mixer.

Should the unit fail due to factory defects in material or workmanship, your unit will be repaired or replaced at the sole discretion of PYLE.

To obtain warranty service, you must first call our Consumer Return Hotline at (718) 236-6948 to obtain a Return Authorization Number. This R.A. # must appear on the outside of your package and on all paperwork relating to your

When returning the unit to us for warranty service, it must be carefully packed and shipped, prepaid, to:

R.A.#: **PYLE PRO Service Center** 1600 63rd Street Brooklyn, NY 11204

You must also include the following items with your return:

- A copy of your sales receipt or other proof of purchase
 A brief letter, indicating the problem you are experiencing with the product
 Include in your letter your return address, daytime phone number and R.A. number
 Also include a check or money order for \$20.00 for return
 shipping, handling and insurance, or provide your Visa/MC number with expiration date.

Our obligation under this warranty is limited to the repair or replacement of the defective unit when it is returned to us prepaid. This warranty will be considered void if the unit was tampered with, improperly serviced or subject to misuse, neglect or accidental damage.

Please complete warranty card, detach and return **Place** Stamp Here PYLE PRO Audio, Inc. 1600 63rd Street Brooklyn, NY 11204

Specifications

PYD2400U

Distortion
Mic 0.50%
Phono 0.13%
Line 0.05%
Tone Control
Treble 10kHz; +10/-10dB
Mid1KHz; +10/-10dB
Bass 100Hz; +10/-10dB
<u> </u>
Talkover Attenuation16dB
Power Source AC 115V/230V, 50/60Hz
Dimensions, inches (mm)
WxHxD
Weight, Ibs (kg) 8.38 (3.8)

Specifications are typical; individual units might vary.

Specifications are subject to change and improvement without notice.

▼ Please complete warranty card, detach and return ▼	
Thank you for purchasing this PYLE product. To activate your warranty, please mail this card within 10 days.	warranty registration card
Name	PYLE PRO MIXERS
Address	
City, State ZIP	
Model No.	Serial # (if available)
Date of Purchase	
Purchased at:	
Music Products Store Catalog Merchandiser	Osound Contractor/Installer Mail Order Other

www.pyleaudio.com

7 - Pyle Pro Mixer PYD2400U Owner's Manual